

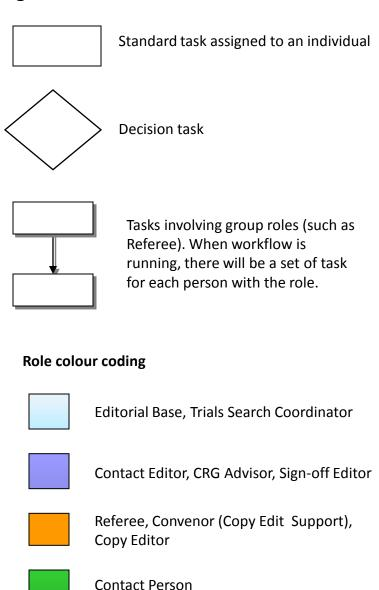
Protocol Development

Template version: 1.4

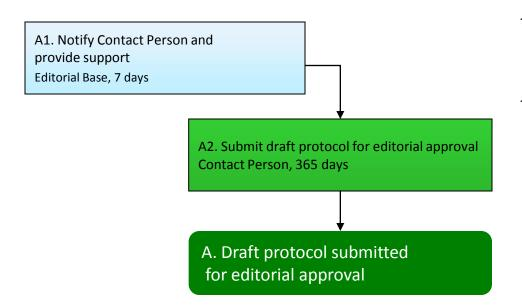
Milestones



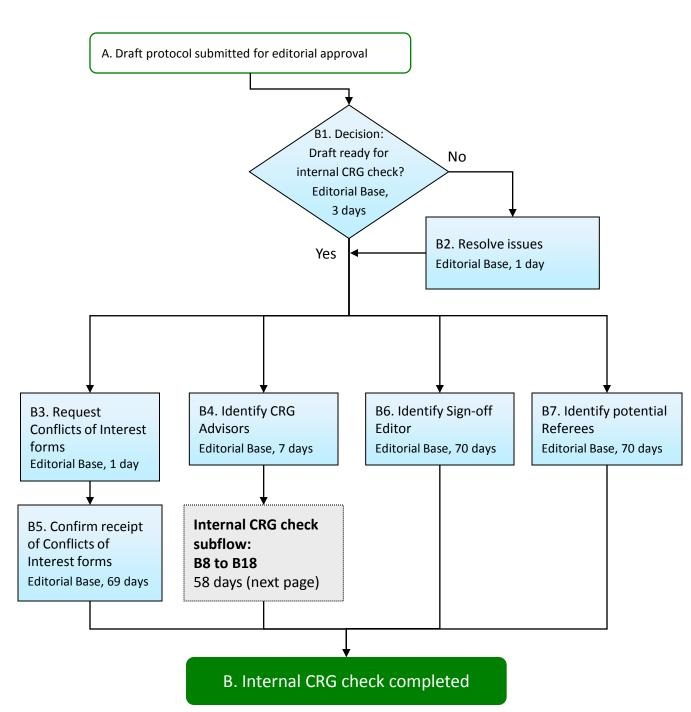
Legend



A. Draft protocol submitted for editorial approval

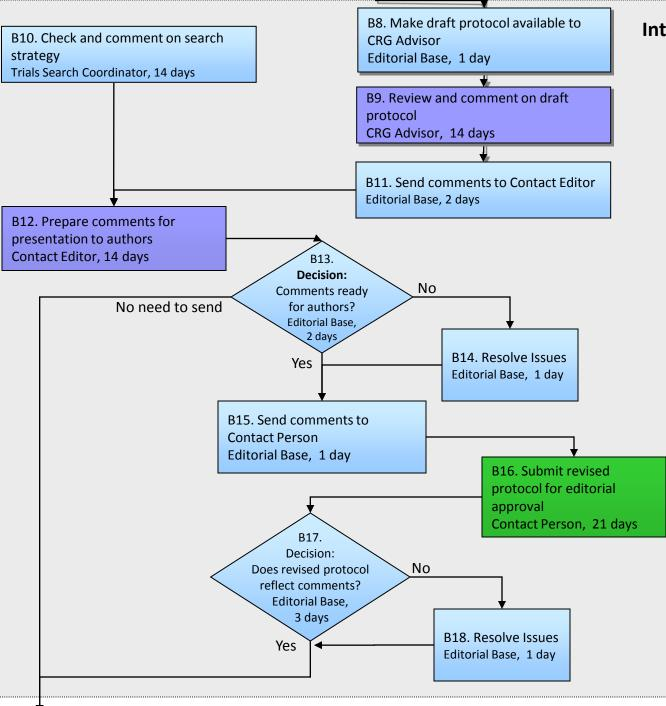


| # | Description |
|----|--|
| A1 | Notify the Contact Person that the title has been registered, and that the RevMan file is ready for check-out from Archie. Provide information and support materials tailored to the authors' needs. Create user accounts for authors as needed. |
| A2 | Check the draft protocol into Archie using the 'submit for editorial approval' option. Contact your Review Group's editorial office for assistance if you are unable to do this. Auto-completes. |



B. Internal CRG check completed

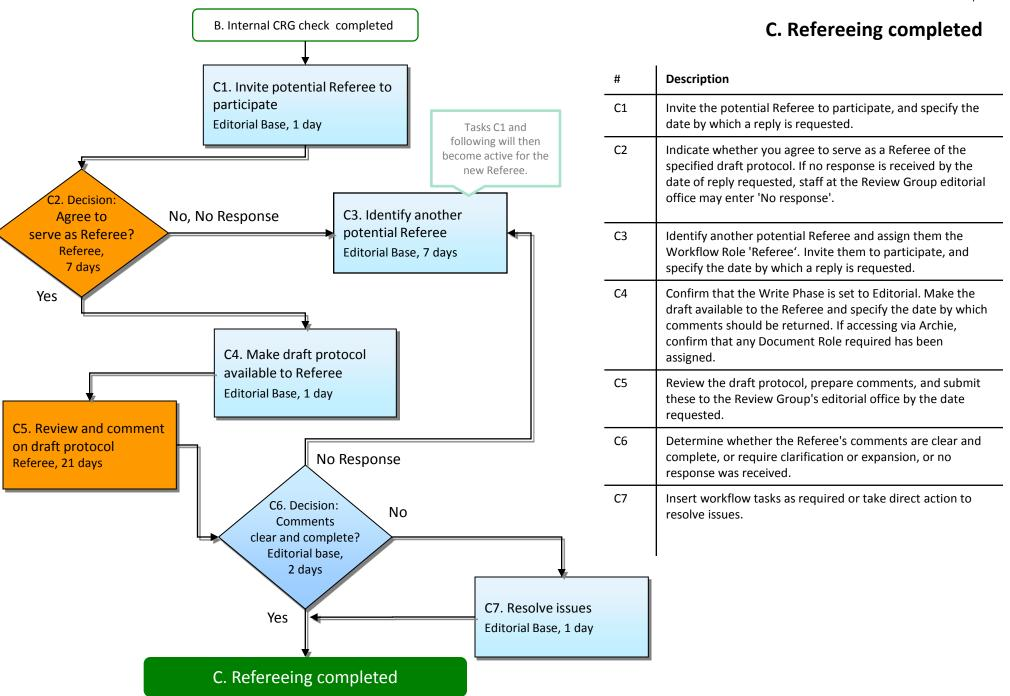
| # | Description |
|----|--|
| B1 | Determine whether the draft protocol is ready for an internal CRG check. |
| B2 | Insert workflow tasks as required or take direct action to resolve issues. |
| В3 | Inform all authors of the need to complete/revise Conflicts of Interest forms and specify the date by which the forms are required. |
| B4 | Identify people to conduct an internal check of the draft protocol in accordance with CRG policy (e.g., ME, Contact Editor, other Editors, other members of the editorial base), and assign each the Workflow Role 'CRG Advisor'. |
| B5 | Confirm receipt of completed/revised Conflicts of Interest forms from all authors. Auto-completes. |
| В6 | Identify the person who will be responsible for formally approving the draft protocol before copy editing (e.g., the protocol's Contact Editor or the CRG's Co-ordinating Editor), and assign this person the Workflow Role 'Sign-off Editor'. Auto-completes: if role assigned to other than Workflow Manager. |
| В7 | Identify individuals to be invited to serve as Referees of the draft protocol in accordance with CRG policy, and assign each the Workflow Role 'Referee'. |

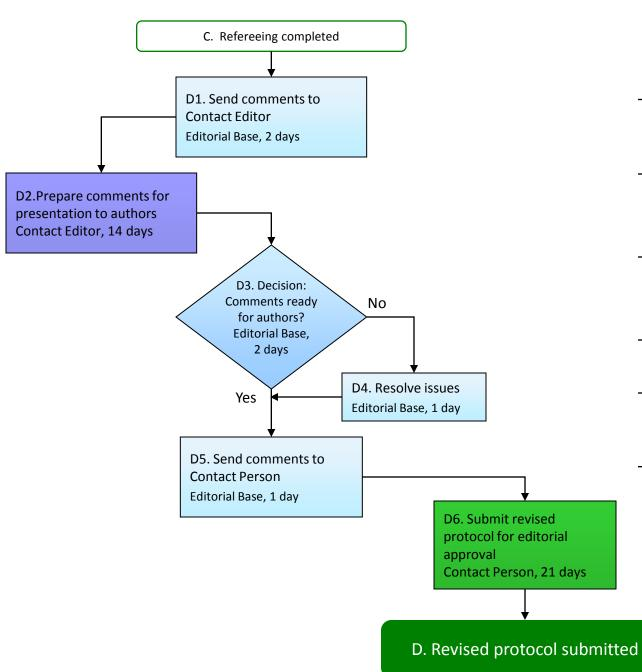


Internal CRG check subflow (part of B.)

Description

Confirm that the Write Phase is set to Editorial. Make the **B8** draft available to the CRG Advisor and specify the date by which comments should be returned. If accessing via Archie, confirm that any Document Role required has been assigned. Review the draft protocol, prepare comments, and submit В9 these to the Review Group's editorial office by the date requested. Check the search strategy, prepare comments, and submit B10 these to the Review Group's editorial office. **B11** Collect and organize comments from all CRG Advisors in accordance with CRG policy, and send comments to the Contact Editor for review and further processing. B12 Evaluate the CRG Advisors' comments and prepare them for presentation to the authors in accordance with CRG policy. Confer with the Co-ordinating Editor or others as needed to resolve any significant disagreements among CRG Advisors. Confirm that the CRG Advisors' comments have been B13 prepared for presentation to the authors in accordance with CRG policy, and that all significant disagreements have been resolved. Use 'No need to send' option if draft is suitable to go to referees. **B14** Insert workflow tasks as required or take direct action to resolve issues. B18 B15 Send the CRG Advisors' comments to the Contact Person. and ask the Contact Person to prepare and submit a revised version of the protocol. Set Write Phase in Archie to Authoring. Check the revised protocol into Archie using the 'submit B16 for editorial approval' option. Contact your Review Group's editorial office for assistance if you are unable to do this. Auto-completes. Determine whether the revised protocol responds **B17** adequately to the CRG Advisors' comments. Confer with Contact Editor and/or others, as needed.

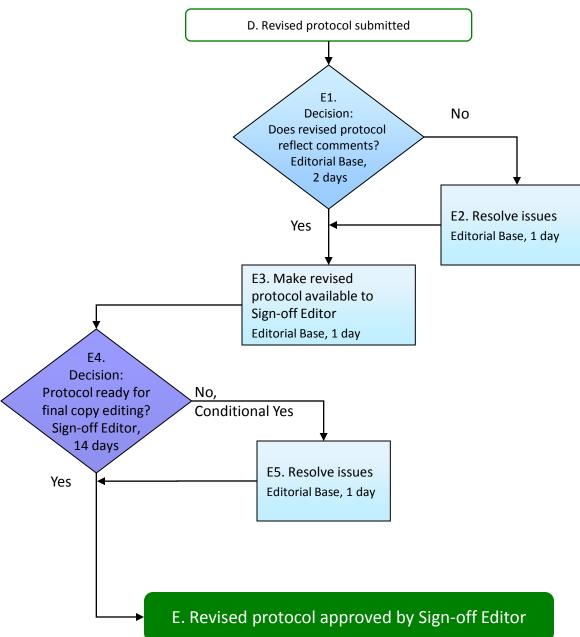




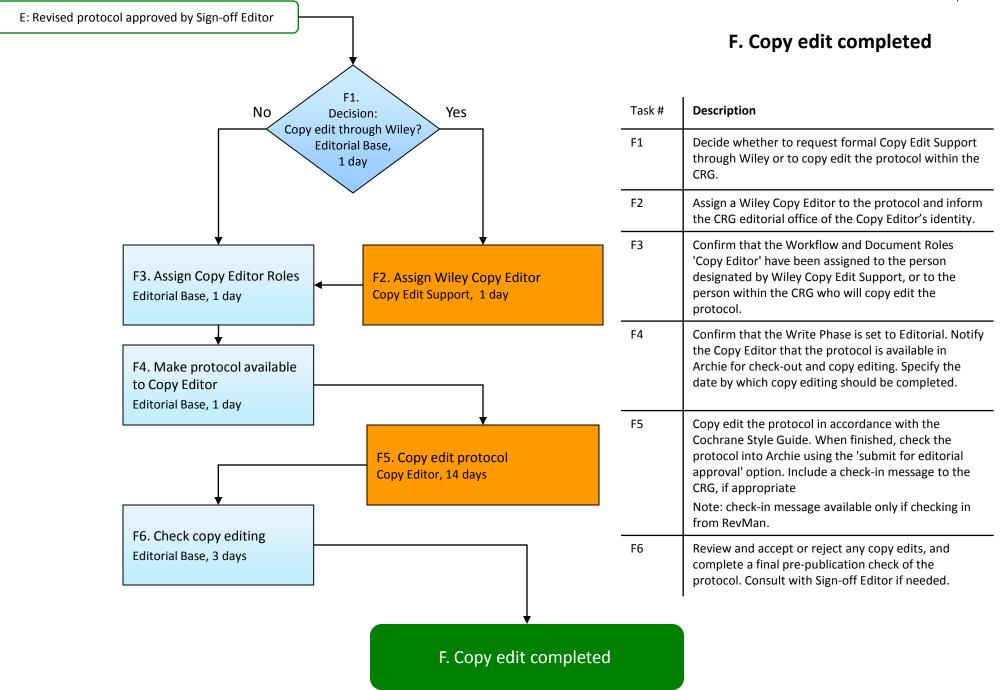
D. Revised protocol submitted

| # | Description |
|----|---|
| D1 | Collect and organize comments from all Referees in accordance with CRG policy, and send comments to the Contact Editor for review and further processing. |
| D2 | Evaluate the Referees' comments and prepare them for presentation to the authors in accordance with CRG policy. Confer with the Co-ordinating Editor or others as needed to resolve any significant disagreements among Referees. |
| D3 | Confirm that the Referees' comments have been prepared for presentation to the authors in accordance with CRG policy, and that all significant disagreements have been resolved. |
| D4 | Insert workflow tasks as required or take direct action to resolve issues. |
| D5 | Send the Referees' comments to the Contact Person, and ask the Contact Person to prepare and submit a revised version of the protocol. Set Write Phase in Archie to Authoring. |
| D6 | Check the revised protocol into Archie using the 'submit for editorial approval' option. Contact your Review Group's editorial office for assistance if you are unable to do this. Auto-completes. |

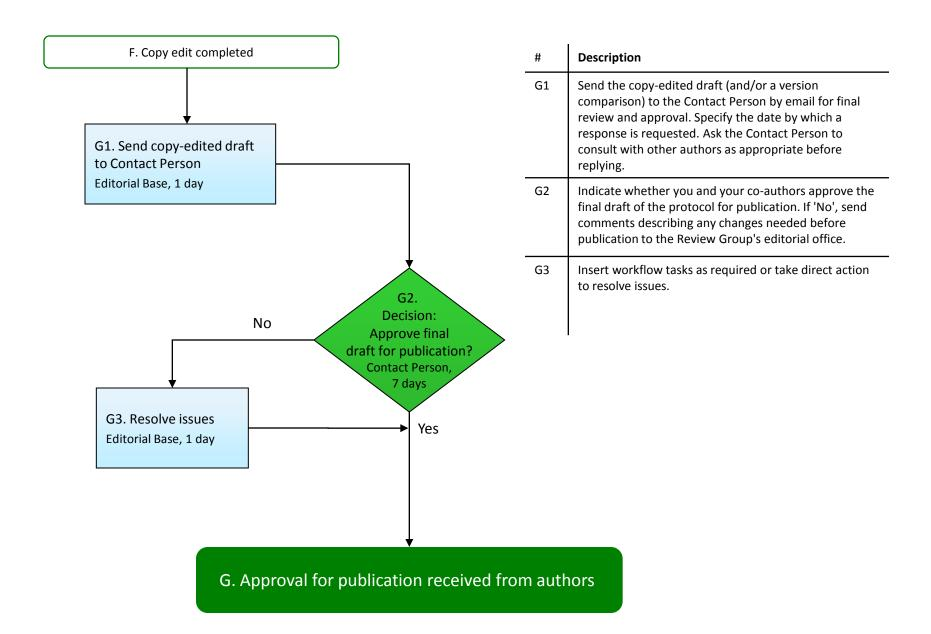
E. Revised protocol approved by Sign-off Editor

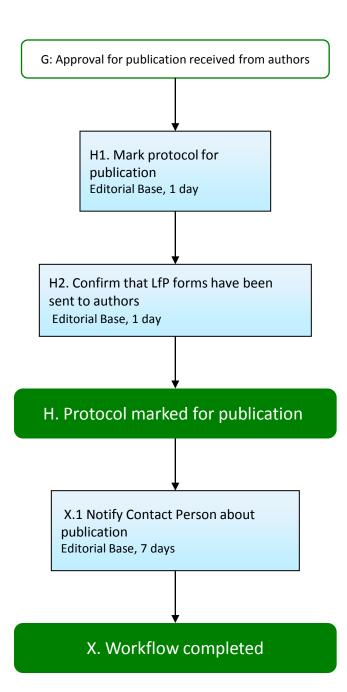


| # | Description |
|----|---|
| E1 | Determine whether the revised protocol responds adequately to the Referees' comments. Confer with Contact Editor and/or others, as needed. |
| E2 | Insert workflow tasks as required or take direct action to resolve issues. |
| E3 | Confirm that the Write Phase is set to Editorial. Make the revised protocol available to the Sign-off Editor and specify the date by which a response is requested. If accessing via Archie, confirm that any Document Role required has been assigned. |
| E4 | Decide whether the protocol is ready for final copy editing ('Yes'), or requires further revision ('No' if you want to re-approve the revised version, 'Conditional Yes' if not). Send comments describing suggested changes to the CRG editorial office. |
| E5 | Insert workflow tasks as required or take direct action to resolve issues. |



G. Approval for publication received from authors





Protocol Development 1.4

H. Protocol marked for publication (and X)

| Task# | Description |
|-------|---|
| H1 | Mark the protocol for publication in Archie, and return the Write Phase to Authoring. |
| H2 | Check the Licence for Publication Report to confirm that all authors have Archie user accounts and have been sent the relevant information about Licence for Publication (LfP) forms. Auto-completes (only when LfP forms are required). |
| X1 | When all LfP forms have been submitted, Archie releases the protocol for publication and sends the Contact Person an automatic email with the publication date. Auto-completes (only when LfP forms are required). |